ICAM IFT



The ICAM IFT-1 detector is an air-sampling system with an alarm sensitivity range from 0.001% to 20% obscuration/m (0.0003% to 6.10% obscuration/ft). This detector is classified as a Very Early Warning Smoke Detector and can reliably detect fire at an early stage, and low to high concentrations of smoke over an area of 2000 m² (21 500 ft²).

The detector is configurable for a variety of environments, providing an ideal fire detection solution for power stations, telecommunications and IT facilities, clean rooms, warehouses, cold storage, harsh and hazardous areas, historic buildings and museums.

How it works

The IFT detector draws a combined air sample into its inlet manifold from a pipe network, then filters and analyzes the sample in a laser detection chamber. Alarm states (Alert, Action, Fire 1 and Fire 2) are shown on the display when fitted and communicated to a host fire alarm control panel after a preprogrammed time delay.

Product Features

Programming and Configuration

The four alarm sensitivity thresholds and delays can be individually programmed. The IFT-1 detector provides an option with a simple and comprehensive display that includes an LED array to show the measured smoke level for the currently selected pipe, and an on-board programmer for local configuration.

RS232, RS485 and TCP/IP communication interfaces are available to connect to Xtralis Configuration and Fire System Management software packages: Xtralis VSC and Xtralis VSM4. RS485 interfaces also allow connections to programming devices and remote displays, and the TCP/IP Ethernet interface can provide access to an email messaging service.

Inputs and Outputs

The IFT detector supports a number of optional modules, which provide the detector with additional programmable output relay interfaces, and 4 to 20 mA analog outputs.

Aspiration and Flow Sensing

The aspirator is a 2000 Pa high pressure and high volume fan, which provides superior detection times over long pipe lengths and reliable detection in high air flow environments. Airflow in each pipe is monitored by a dual element thermal sensing system, with airflow faults indicated on the display and to monitoring equipment.

IFT-1

Features

- Single zone
- Four pipe air sampling
- 0.001% to 20% obscuration/m (0.0003% to 6.10% obscuration/ft)
- 4 Alarms Alert, Action, Fire 1, Fire 2
- 4 x 100 m (4 x 328 ft) sampling pipes
- Enhanced performance aspirator
- Ethernet TCP/IP
- RS232 and RS485 Modbus
- 5 relay outputs and expandable
- Optional relay module and 4 to 20 mA analog output module
- Area coverage of up to 2000 m² (21 500 ft²)

Listings/Approvals

- FM
- UL
- ULC
- VdS
- CFE
- CE EMC, LVD and CPD
- EN54-20
 - Class A (16 holes / 0.04% obs/m)
 - Class B (72 holes / 0.04% obs/m)
 - Class C (72 holes / 0.1% obs/m)

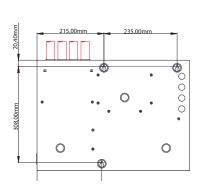
Classification of any configuration is determined using ASPIRE2.

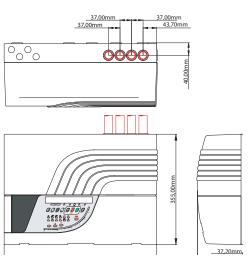
Regional approvals listings and regulatory compliance vary between ICAM models.



ICAM IFT

Dimensions





Ordering Information

IFT-1 24 VDC with Beacon and TCP/IP

IFT-1 24 VDC with Display/Programmer and TCP/IP

4 Channel Relay Module¹

8 Channel Analog Output Module (4 to 20 mA)¹

IFT-1T IFT-1DT 01-E606-01 01-E624

IFT-1

Specifications

Supply Voltage: Nominal 24 VDC

Supply Current: 500 mA (min) to 1.2 A (max)

Aspirator: 2000 Pa Centrifugal air pump

Dimensions (WHD): 490 mm x 355 mm x 200 mm (19.3 in. x 14.0 in. x 7.9 in.)

Operating Conditions: * Ambient: 0 to 39°C (32 to 103°F) Tested to: -10 to 55°C (14 to 131°F) Sampled Air: -20 to 60 °C (-4 to 140°F) Humidity: 10 to 95% RH (non-condensing)

Sampling Pipe Size: Outer Diameter: 25 mm (1 in.)

Sampling Network: Zones: 1 Fire detection zone Pipe Length: 4 x 100 m (4 x 328 ft)

Alarm Sensitivity Range: 0.001% to 20% obs/m (0.0003% to 6.10% obs/ft)

Alarm Settings: Alarm levels: Alert, Action, Fire 1 and Fire 2 Alarm delays: 0 to 60 seconds Individually programmable for each level

IP Rating: IP30

Filtration: Field exchangeable dual stage filter

Flow Monitoring: Twin thermal element per input pipe

Relay Outputs: 4 alarm relays, 1 fault relay, 1 Amp changeover Rating 1A @ 30 VDC, NO/NC

Communication: RS232, RS485 Modbus Ethernet TCP/IP

Event Log: Up to 20,000 events stored

www.xtralis.com

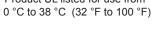
1. Please contact your nearest Xtralis office for approvals status

Notes:

The Americas +1 781 740 2223 Asia +852 2916 8894 Australia and New Zealand +61 3 9936 7000 Europe, Middle East & Africa +44 1442 242 330

The contents of this document are provided on an "as is" basis. No representation or warranty (either express or implied) is made as to the completeness, accuracy or reliability of the contents of this document. The manufacturer reserves the right to change designs or specifications without obligation and without further notice. Except as otherwise provided, all warranties, express or implied, including without limitation any implied warranties of merchantability and fitness for a particular purpose are expressly excluded. This document includes registered and unregistered trademarks. All trademarks displayed are the trademarks of their respective owners. Your use of this document does not constitute or create a licence or any other right to use the name and/or trademark and/or label. This document is existed to coverible numed by Xfrails 4G (Xrtails"). You anree not to conv communicate to the public, adapt, distribute, transf

This document is subject to copyright owned by Xtralis AG ("Xtralis"). You agree not to copy, communicate to the public, adapt, distribute, transfer, sell, modify or publish any contents of this document without the express prior written consent of Xtralis.





* Product UL listed for use from